

SCORE BY QUARTERS

Team	1st	2nd	3rd	4th	Total
Houston	7	3	0	7	17
Auburn	0	3	10	0	13

SCORING SUMMARY

Qtr	Time	Scoring Play	V-H
1st	08:46	HOU - #22 A.McCaskill 5 yd pass from #3 C.Tune (#47 D.Witherspoon kick), 12-87, 06:11	7-0
2nd	06:58	HOU - #47 D.Witherspoon 52 yd FG, 9-45, 04:10	10-0
2nd	03:10	AUB - #96 B.Patton 27 yd FG, 8-67, 03:42	10-3
3rd	12:12	AUB - #96 B.Patton 35 yd FG, 7-57, 02:48	10-6
3rd	03:52	AUB - #5 K.Hudson 12 yd pass from #1 T.Finley (#96 B.Patton kick), 11-78, 06:20	10-13
4th	03:27	HOU - #87 J.Herslow 26 yd pass from #3 C.Tune (#47 D.Witherspoon kick), 8-80, 03:20	17-13

TIME DETAILS

Kickoff time: 11:04 AM End of Game: 02:30 PM Total elapsed: 03:25

OFFICIALS

Referee: Michael Mothershed Umpire: Rosecoe Meisebheimer Linesman: Kirk Mattson Line judge: Matt Dorman Back judge: Joe Johnston Field judge: Joe Johnston Field judge: Kevin Kieser Side judge: Jeff Dahle Center judge: Ty Druse Replay Official: Rich Kollen

WEATHER

Weather: Sunny 65 F





Rashing66Peasing128Penalty11NET YARDS RUSHING115125Rahling Altomptis2629Average Per Push4.44.3Rahling Touchdowins00Yards Gance Rushing135146Yards Lost Rushing2021NET YARDS PASSING283227Completions-Attempts Int6.96.1Average Per Attempt6.96.1Average Per Attempts Int6.96.1Average Per Attempts Int6.96.1Average Per Attempts Int6.96.1Total Offenes Pays6.76.8Average Ref Completions Attempts5.96.3Total offenes Pays6.76.8Average Ref Completion3.83.3Total offenes Pays6.343.25Purtis-YARDS3.8.83.3Indexe 2013.8Yards Cath3.83.3Indexe 2013.8Yards Cath6.44.232Average Vards Per Punt3.83.3Indexe 2013.5Yards Cath0.00.0Touchbacks20Fair Cath Yeads0.00.0Norther Yards TD0.42604.242Average Per Ruth0.00.0Norther Yards TD0.42602.10Interceptions: Number Yards TD0.42602.10Interceptions: Number Yards TD0.4260<	FULL GAME	HOU	AUB
Passing128Penalty1115NET VARD SRUSHING115125Rushing Altempts2629Avarage Per Pauh4.44.3Rushing Touchdowns00Yads Cained Rushing2021Yads Cained Rushing2021Yads Cained Rushing2021Yads Cained Rushing2019.370Xavaga Per Completion10.911.9Passing Touchdowns21Avarage Per Completion5.9322Total Offense plays6766Avarage Per Rush5.932Total Offense plays6766Avarage Per Pauh5.833Total Offense plays6766Avarage Per Play5.932Total Offense plays6766Avarage Sein Per Play5.833Net Yards Per Play5.833Not Yards Per Play35.833Not Yards Per Play35.833Not Yards Per Play36.034Yards Der Play00Touchbacks00Paritarits: Number Yards6.4058.0Not Yards Per Klochf4.134.52Not Yards Per Klochf1.02.42Yards Per Klochf1.00.0Paritarits: Number Yards TD0.00Paritarits: Number Yards TD0.400.0Paritarits: Number Yards TD0.400.0Yards Der Kloch	FIRST DOWNS	19	15
Prenait Privators11Rivahing Attempts15125Rivahing Attempts2629Average Per Roh4.44.3Rushing Tockfordome00Vards Gained Rushing135146Vards Last Rushing2021Nert VARDS PASSING283227Completions Attempts Int6.96.1Average Per Competions6.96.1Average Per Competions10.911.9Passing Touchdowns21Total offense Parks396352Total offense plays6.786Average Per Competions2.02.0Presiding Touchdowns2.02.0Presiding Yards Per Purt3.83.5Total offense Plays5.85.3Average Per Completion3.83.5Instites: Number-Cost2.02.0Presiding Yards Per Purt3.8.83.5Instites 2013.5Nards00Touchbocks01Pari catch3.03.0Nardser Per Nards6.4.05.0Nardser Per Nards0.00.0Nardser Per Na	Rushing	6	6
NET YADS RUSHING1512Rushing Attempts2629Average Per Ikuh4.44.3Rushing Tacubdowns00Yards Galord Rushing35446Yards Galord Rushing2021Yards Galord Rushing283227Completions Attempts-Int26.9813Average Per Attempt5.96.1Average Per Attempt5.96.1Average Per Attempt388352Total Offense Pays6.766Average Per Attempt5.95.3Total Offense Pays6.766Average Per Attempt6.346.30Varads Der Pays6.766Average Per Attempt5.95.3Total Offense Pays6.766Average Sear Per Pay5.93.6Varads Der Parlet3.03.5Purter SARDS4.436.30Nerade Sear Per Pay5.83.5Inside Der Pays6.13.5Nerade Sear Per Parl35.83.5Inside Der Parl3.63.5Inside Der Parl3.63.6Nerade Per Nerade6.00.0Nerade Per Nerade6.00.0Nerade Per Nerade <td></td> <td>12</td> <td>8</td>		12	8
NEY ANDS RUSHING115125Naving Alterptic2629Average Per Flush4.44.3Rushing Touchdowns00Yards Gaired Rushing336146Yards Gaired Rushing2021Yards Gaired Rushing283227Completions-Attempts-Int2841-219-37-0Average Per Attempts-Int2841-219-37-0Average Per Attempts-Int6.96.1Average Per Attempt6.96.1Average Per Attempt39.9352Total OFFENSE YARDS39.9352Total OFFENSE YARDS39.9352Total Attempt Per Pay6.96.3Average Per Attempt Set Market6.946.3Purst Set Market Per Pay6.946.3Set Market Per Pay5.838.8Net Yards Per Pay35.835Inside 2013So Yards00Touchbacks33Parket Per Pay3.04.22Average Yards Per Klokoff41.445Average Yards Per Klokoff64.06.1Net Yards Per Klokoff64.00.0Parket Per Nather Yards-TD0.400.0Parket Per Nather Yards-	-	1	1
Average Bushing4.44.3Rushing00Yards Gaind Rushing135146Yards Gaind Rushing2021Completions Attempts283227Completions Attempts6.96.1Average Per Completion10.911.9Passing Touchdowns21Completions Attempts6.332Average Per Completion0.998352Total OFENEX PADDS3984335Purtis-YARDS6.3335Purtis-YARDS6.34335Purtis-YARDS4.1436.230Average Sair Per Part35.835Inside 2013Total oFENEX PADDS35.835Inside 2013Northage Part Part35.835Inside 2013Touchbacks00Touchbacks20Touchbacks20Part ettors0.900Part ettors0.920.90Part	NET YARDS RUSHING	115	125
Average Per Fush4.44.3Bushing Touchidows00Yards Gained Pushing135146Yards Cained Pushing203210Yards Los Rushing203227Completions Attempts Int26.119.370Average Per Attempt6.96.1Average Per Attempt0.911.9Passing Touchidows21TOTAL OFFENSE YABOS366352Total offerse plays6.766Average Ber Inter Play5.95.3Furnhers: Number-Lost2.02.0Punts: Number-Lost6.343.35Punts: Number-Lost3.63.8Punts: Number-Lost3.63.8Solv Yards00Solv Yards00Touchaskis01Solv Yards6.403.6Nor Yards00Nor Yards00Touchaskis00Part Catch3.03.0Vards Per Punt3.03.0Nor Yards00Nor Yards00	Rushing Attempts	26	29
Yards Lost Rushing1351446Yards Lost Rushing2021Yards Lost Rushing2021Completions-Attempts-Int26.41-29370Average Per Attempt6.96.1Average Per Attempt0.911.9Passing Toculotiowns21TOTAL OFFENSE YARDS398352Tatal offense plays6.76.6Average Sci More Per Jay5.95.3Fundise: Number-Lost2.02.0Paralities: Kunner-Yards6.543.35Purtes: Number-Lost2.02.0Paralities: Kunner-Yards6.543.35Purtes: Number-Lost2.02.0Paralities: Kunner-Yards6.543.35Purtes: Number-Lost0.00.0Nerage Yards Per Punt35.835Inside 2013Not Korf-FryARDS4.2564.232Average Yards Per Kickoff4.445Touchacks20Fair catch00Not Yards Per Kickoff0.00Not Yards Per Kickoff0.00Purt returns: Number-Yards-TD0.0-00Not Yards Per Return13.02.10Not Yards Per Return0.00Not Yards00Parater Yards00Parater Yards00Parater Yards00Parater Yards00Parater Yards0.00Parater Ya		4.4	4.3
Yards Last Rushing 20 21 NET VARDS PASSING 283 227 Completions-Attempts-Int 26-11-2 19-37-0 Average Per Completion 10.9 11.9 Passing Touchdowns 2 1 TOTAL OFFENSE VARDS 398 352 Total offense plays 67 66 Average Cain Per Play 5.9 5.3 Fumbles: Number-Vards 6.44 335 PUNTS-YARDS 4-14.3 6-200 Average Vards Per Punt 55.8 35.1 Inside 20 1 3 50 Vards Par Punt 55.8 38.3 50.1 Inside 20 1 3 50 Fair catch 0 0 1 Sol-Yards 0 0 0 Touchbacks 2 0 5 Fair catch 3.3 3 2 Nerwage Yards Per Kickoff 4.14 45 Touchbacks 2 0 0	Rushing Touchdowns	0	0
NET VARS PASING283227Completions-Attempts-Int284-121937-0Average Per Attempt6.96.1Average Per Attempt6.91.1Passing Touchows21TOTAL OFFENSE VARDS398352Total offense plays6766Avarage Gain Per May5.96.3Fundies: Number-Lost2.02.0Paralitos: Kumber-Lost2.02.0Paralitos: Kumber-Lost3.643.0Purter-SvARDS6.443.5Nevage Yards Per Punt35.836.3Inside 2013Nevage Yards Per Punt35.83.0StockArdS00Touchacks00Touchacks20StockArdS2.20Net Yards Per Kickoff44.045Net Yards Per Kickoff4.03.0Net Yards Per Kickoff4.03.0Net Yards Per Kickoff4.00Net Yards Per Kickoff00Net Yards Per Kickoff0.00Net Yards Per Kickoff0.00Net Yards Per Kickoff0.00Net Yards Per Kickoff0.00Net Yards0.00Net Yards Per Kickoff0.00Net Yards Per Kickoff0.00Net Yards0.00Net Yards0.00Net Yards0.00Net Yards0.00Net Yards<	Yards Gained Rushing	135	146
Completions-Attempts-Int 26441-2 19.37-0 Average PC rotempletion 6.9 6.1 Average PC rotempletion 10.9 11.9 Passing Touchdowns 2 1 Total offense plays 67 66 Average PC Completion 5.9 5.3 Total offense plays 67 66 Average Cain Per Play 5.9 5.3 Total offense plays 67 66 Average Yards Per Play 5.9 5.3 Pumbes : Number-Yards 6.34 3.35 PurtNS*XMBP Funt 35.8 38.3 Inside 20 1 3 50 + Yards 0 0 Touchbacks 0 1 Solards Per Kickoff 64.0 56.0 Net Yards Per Kickoff 64.0 50.0 Fair Catch Yards 0 0	Yards Lost Rushing	20	21
Average Per Attempt6.96.1Average Per Completion10.911.9Pasing Touchdowns21TOTAL OFFENSE YARDS388352Total oftense plays6766Average Gain Per Play595.3Fumbles: Number-Lost2.02.0Penalties: Number/Sarda6.443.35Puntrs: YARDS4.1436.230Average Gain Per Play35.838.3Puntrs: YARDS13Average Yards Per Punt35.835.3Inside 2013Touchbacks01Fair catch33KCKCOFF-YARDS4.564.232Average Yards Per Kickoff64.058.0Touchbacks00Touchbacks00Part returns: Number Yards TD0.00.0Average Per Return0.00.0Average Per Return0.00.0Average Per Return0.00.0Average Per Return0.00.0Average Per Return0.00.0Macellaneuros Yards TD0.00.0Average Per Return0.00.0Instoceptions: Number Yards TD0.00.0Macellaneuros Yards00Part Catch Yards00Average Per Return0.00.0Instoceptions: Number Yards TD0.00.0Macellaneuros Yards00Part Catch Yards0.13.4Areag	NET YARDS PASSING	283	227
Average Per Completion 10.9 11.9 Passing Touchdowns 2 1 Passing Touchdowns 2 1 Chall offense plays 67 66 Averago Gain Per Play 59 5.3 Fumbles: Number-Lost 2.0 2.0 Penalties: Number-Yards 6.34 3.35 PurNTS-YARDS 4.143 6.230 Averago Vards Per Punt 35.8 38.3 Net Yards Per Punt 35.8 35.3 Touchbacks 0 0 50- Yards 0.0 1 3 50- Yards 3.0 3 4.232 Averago Yards Per Kickoff 64.0 58.0 Fair catch 3 3 3 KICKOFF YARDS 4.256 4.232 Averago Yards Per Kickoff 64.0 58.0 Net Yards Per Kickoff 64.0 58.0 Net Yards Per Kickoff 64.0 50.0 Vaerago Per Retur 0.0 0 Fair Catch Yards	Completions-Attempts-Int	26-41-2	19-37-0
Passing Touchdowns 2 1 Total offense YARDS 398 352 Total offense plays 5.9 5.3 Average Gain Per Play 5.9 5.3 Fundies: Number-Lost 2.0 2.0 Ponalitie: Number-Vards 6.34 3.05 PUNTS-VARDS 4.143 6.230 Average Vards Per Punt 35.8 38.3 Net Yards Per Punt 35.8 35 Inside 20 1 3 50- Yards 0 0 Touchbacks 0 1 Sob-YardS 4256 4232 Average Vards Per Klochoff 64.0 85.0 Sob-YardS 0 0 0 Touchbacks 2 0 0 RCKCOFF-VARDS 4256 4232 0 Net Yards Per Klochoff 64.0 8.0 0 Touchbacks 2 0 0 0 Pur teurus: Number-Yards-TD 0.0 0 0 0		6.9	6.1
Passing Touchdowns21TOTAL OFFENSE YARDS398352Total offense plays6766Average Cain Per Play5.95.3Pundes: Number-Lost2.02.0Ponalties: Number-Yards6.343.35PUNTS-VARDS4.1436.230Average Yards Per Punt35.835Inside 2013So: Yards00Touchbacks01Fair catch33KCKOFF-VARDS4.2564.232Average Yards Per Kickoff64.058.0Nut Yards Per Kickoff64.058.0Nut Yards Per Kickoff64.058.0Nut Yards Per Kickoff64.060.0Punt returns: Number-Yards-TD0.00.0Average Park Per Return0.00.0Average Per Return0.00.0Vickoff returns: Number-Yards-TD0.00.0Average Per Return0.00.0Parseaton0.00.0Netselaneous Yards00Parseaton0.00.0Parseaton0.00.0Nater Per Return0.00.0Parseaton0.00.0Parseaton0.00.0Parseaton0.00.0Parseaton0.00.0Parseaton0.00.0Parseaton0.00.0Parseaton0.00.0Parseaton0.00.0Parseaton0.0 <td>Average Per Completion</td> <td>10.9</td> <td>11.9</td>	Average Per Completion	10.9	11.9
Total offense jays398352Total offense plays6766Average Gain Per Play5.95.3Fundtes: Number-Lost2-02-0Penalties: Number-Yards6.343-35PUNTS-YARDS4.1436-230Average Vards Per Punt35.838.3Net Yards Per Punt35.835.3Sol-Yards00Touchbacks01Fair catch33Net Yards Per Kickoff4145Yards Per Kickoff4145Yards Per Kickoff4145Touchbacks20Net Yards Per Kickoff4145Punt returns: Number-Yards-TD0-00-0Net Yards Per Kickoff13.021.0Punt returns: Number-Yards-TD0-00.0Kickoff returns: Number-Yards-TD0-0.00.0Nerage Per Return13.021.0Interceptions: Number-Yards-TD0-0.00.0Nerage Per Return13.021.0Interceptions: Number-Yards-TD0-0.00.0Miscellareous Yards00Postassesion Time25.5030.101st Quarter0.010.42nd Quarter0.020.51st Quarter0.1334Arendage Serse-Chances1-134Touchboxes0-124Sacka Sty: Number-Yards1-114Touchboxes1-114Field Qals0-124<		2	1
Average Gain Per Play 5.9 5.3 Fumbles: Number-Lots 2-0 2-0 Penalties: Number-Yards 6-34 3-35 PUNTS-YARDS 4-143 6-230 Average Yards Per Punt 35.8 35 Inside 20 1 3 50+ Yards 0 0 Touchbacks 0 1 Fair catch 3 3 Average Yards Per Kickoff 64.0 58.0 Net Yards Per Kickoff 64.0 58.0 Net Yards Per Kickoff 41 45 Touchbacks 2 0 Fair Catch Yards 0 0 Net Yards Per Kickoff 41 45 Touchbacks 2 0 5 Fair Catch Yards 0 0 0 Net Yards Per Fetur 0.0 0 0 Punt returms: Number Yards-TD 0-00 0 0 Fair Catch Yards 0 0 0 0 Punt returs: Number Yds	TOTAL OFFENSE YARDS	398	352
Funbles: Number-Yards2-02-0Penaltis: Number-Yards6-34-3-3Penaltis: Number-Yards35.838.3Net Yards Per Punt35.838.3Net Yards Per Punt35.835Inside 201350+ Yards00Touchbacks01Fair catch33KICKOFF-YARDS4-2564-232Average Yards Per Kickoff64.058.0Net Yards Per Kickoff64.058.0Touchbacks20Touchbacks00Touchbacks00Net Yards Per Kickoff0.00Net Yards Per Kickoff0.00Net Yards Per Kickoff0.00Net Yards Per Rickoff0.00Average Per Return0.00Average Per Return13.021.0Interceptions: Number-Yds-TD0-000Possession Time29.5030:10Itscelancev Yards00Possession Time0.144.13rd Quarter0.114.3Atl Quarter0.32.711.33Atl Quarter0.14.4Field Goals1.114.1Field Goals1.114.1Field Goals1.114.1Field Goals1.114.1Field Goals1.114.1Field Goals1.114.1Field Goals1.114.1Field Goals1.114.1	Total offense plays	67	66
Funbles: Number-Yards2-02-0Penaltis: Number-Yards6-34-3-3Penaltis: Number-Yards35.838.3Net Yards Per Punt35.838.3Net Yards Per Punt35.835Inside 201350+ Yards00Touchbacks01Fair catch33KICKOFF-YARDS4-2564-232Average Yards Per Kickoff64.058.0Net Yards Per Kickoff64.058.0Touchbacks20Touchbacks00Touchbacks00Net Yards Per Kickoff0.00Net Yards Per Kickoff0.00Net Yards Per Kickoff0.00Net Yards Per Rickoff0.00Average Per Return0.00Average Per Return13.021.0Interceptions: Number-Yds-TD0-000Possession Time29.5030:10Itscelancev Yards00Possession Time0.144.13rd Quarter0.114.3Atl Quarter0.32.711.33Atl Quarter0.14.4Field Goals1.114.1Field Goals1.114.1Field Goals1.114.1Field Goals1.114.1Field Goals1.114.1Field Goals1.114.1Field Goals1.114.1Field Goals1.114.1		5.9	5.3
PUNTS-YARDS 4-143 6-230 Average Yards Per Punt 35.8 35.3 Net Yards Per Punt 35.8 35 Inside 20 1 3 50+ Yards 0 0 Touchbacks 0 1 Fair catch 3 3 KICKOFF-YARDS 4-256 4-232 Average Yards Per Kickoff 41 45 Touchbacks 2 0 Fair Catch YardS 0 0 Net Yards Per Kickoff 0.0 0 Punt returns: Number-Yards-TD 0-0-0 0-0-0 Average Per Return 0.0 0.0 Netegae Per Return 13.0 21.0 Interceptions: Number-Yds-TD 0-0-0 0-0 Scelaneous Yards 0 0 0 Interceptions: Number-Yds-TD 0-0-0 0 0 Scelaneous Yards 0 0 0 0 Interceptions: Number-Yds-TD 0-0-0 0 0 0	Fumbles: Number-Lost	2-0	2-0
Average Yards Per Punt 35.8 38.3 Net Yards Per Punt 35.8 35 Inside 20 1 3 50+ Yards 0 0 Touchbacks 0 1 Fair catch 3 3 KCKOFF-YARDS 4256 4232 Average Yards Per Kickoff 64.0 58.0 Net Yards Per Kickoff 64.0 58.0 Net Yards Per Kickoff 0 0 Touchbacks 2 0 Fair Catch Yards 0 0 Punt returms: Number-Yards-TD 0.0 0.0 Average Per Returm 13.0 21.0 Kickoff returms: Number-Yds-TD 0-0.0 0.0 Kickoff returms: Number-Yds-TD 0-0.0 0.0 Miccellaneous Yards 0 0 0 Possesion Time 29.50 30:10 1 1st Quarter 06:19 06:15 11:3 2nd Quarter 06:19 06:15 15 Fourt-Down Conversions </td <td>Penalties: Number-Yards</td> <td>6-34</td> <td>3-35</td>	Penalties: Number-Yards	6-34	3-35
Net Yards Per Punt 35.8 35 Inside 20 1 3 50+ Yards 0 0 Touchbacks 0 1 Fair catch 3 3 KICK OFF-YARDS 4-256 4-232 Average Yards Per Kickoff 64.0 58.0 Net Yards Per Kickoff 41 45 Touchbacks 2 0 Fair Catch Yards 0.0 0 Punt returns: Number-Yards-TD 0-0 0-0 Average Per Return 0.0 0.0 Kickoff returns: Number-Yds-TD 0-0.0 0.0 Kickoff returns: Number-Yds-TD 0-0.0 0.0 Functeoptions: Number-Yds-TD 0-0.0 0 Fundle Returns: Number-Yds-TD 0.0 0 Fundle Returns: Number-Yds-TD 0.0 0 Sock Son Time 29:50 <td>PUNTS-YARDS</td> <td>4-143</td> <td>6-230</td>	PUNTS-YARDS	4-143	6-230
Net Yards Per Punt35.835Inside 201350+ Yards00Touchbacks01Fair catch33KICK OFF-YARDS42.664.232Average Yards Per Kickoff64.058.0Net Yards Per Kickoff4145Touchbacks20Pair Catch Yards0.00.0Purt returns: Number-Yards-TD0-0-00-0-0Average Yards Per Kickoff4.52.02.42.0Average Yards0.00.00.0Kickoff returns: Number-Yards-TD0-0-02.1.0Interceptions: Number-Yds-TD0-0-02.1.0Funche Return0.00.00.0Kickoff returns: Number-Yds-TD0-0-00.0Postession Time29.5030.10111st Quarter06.190.610.01st Quarter06.190.6113.33rd Quarter0.9.4505.1511.3Third-Down Conversions6-144.15Fourt-Down Conversions1.13.4Fold Zoals Sons Number-Yds1.13.4Field goals0.12.4Sacks By: Number-Ydrs1.12.4Field Goals1.12.2	Average Yards Per Punt	35.8	38.3
50+ Yards00Touchbacks01Fair catch33KCKOFF-YARDS4.2564.232Average Yards Per Kickoff64.058.0Net Yards Per Kickoff4145Touchbacks20Pair Catch Yards00Punt returns: Number-Yards-TD0-0-00-0-0Average Per Return0.00.0Average Per Return13.021.0Interceptions: Number-Yds-TD0-0-00-0-0Average Per Return13.021.0Interceptions: Number-Yds-TD0-0-00.0Miscellaneous Yards00Possession Time29:5030:101st Quarter09:2711:331st Quarter09:2711:333rd Quarter09:2711:33ArbiDown Conversions6144.15Fourth-Down Conversions1-13.4Touchdowns1-11.4Field goals0-12.4Sacks By: Number-Yards1.71.8PAT Kicks2.21.1	-	35.8	
Touchbacks 0 1 Fair catch 3 3 KICKOFF-YARDS 4256 4232 Average Yards Per Kickoff 64.0 58.0 Net Yards Per Kickoff 41 45 Touchbacks 2 0 Fair Catch Yards 0 0 Punt returns: Number-Yards-TD 0-00 0.0 Average Per Return 0.0 0.0 Kickoff returns: Number-Yds-TD 0-00 242.0 Average Per Return 13.0 21.0 Interceptions: Number-Yds-TD 0-00 0.0 Inscellaneous Yards 0 0 Possession Time 29.50 30:10 1st Quarter 01:19 04:41 3rd Quarter 03:27 11:33 4th Quarter 09:45 05:15 Flinic-Down Conversions 614 4-15 Fourth-Down Conversions 1-1 3.4 Touchdowns 1-1 3.4 Touchdowns 1-1 3.4 <	Inside 20	1	3
Fair catch 3 3 KICKOFF-YARDS 4-256 4-232 Average Yards Per Kickoff 64.0 58.0 Net Yards Per Kickoff 41 45 Touchbacks 2 0 Fair Catch Yards 0 0 Purt returns: Number-Yards-TD 0-0-0 0.0 Average Per Return 0.0 0.0 Kickoff returns: Number-Yds-TD 4-52-0 2-42-0 Average Per Return 13.0 21.0 Kickoff returns: Number-Yds-TD 0-0-0 0 Miscellaneous Yards 0 0 0 Possession Time 29:50 30:10 11 1st Quarter 09:45 05:15 15 Third-Down Conversions 6-14 4-15 Fourth-Down Conversions 1-1 <td>50+ Yards</td> <td>0</td> <td>0</td>	50+ Yards	0	0
Fair catch 3 3 KICKOFF-YARDS 4-256 4-232 Average Yards Per Kickoff 64.0 58.0 Net Yards Per Kickoff 41 45 Touchbacks 2 0 Fair Catch Yards 0 0 Purt returns: Number-Yards-TD 0-0-0 0.0 Average Per Return 0.0 0.0 Kickoff returns: Number-Yds-TD 4-52-0 2-42-0 Average Per Return 13.0 21.0 Kickoff returns: Number-Yds-TD 0-0-0 0 Miscellaneous Yards 0 0 0 Possession Time 29:50 30:10 11 1st Quarter 09:45 05:15 15 Third-Down Conversions 6-14 4-15 Fourth-Down Conversions 1-1 <td>Touchbacks</td> <td>0</td> <td>1</td>	Touchbacks	0	1
Average Yards Per Kickoff 64.0 58.0 Net Yards Per Kickoff 41 45 Touchbacks 2 0 Fair Catch Yards 0 0 Punt returns: Number-Yards-TD 0-0-0 0-0 Average Per Return 0.0 0.0 Kickoff returns: Number-Yds-TD 4-52-0 2-42-0 Average Per Return 13.0 21.0 Interceptions: Number-Yds-TD 0-0-0 0 Fuenble Returns: Number-Yds-TD 0-0-0 0 Fuenble Returns: Number-Yds-TD 0-0-0 0 Fuscelaneous Yards 0 0 0 Possession Time 29:50 30:10 11 1st Quarter 03:27 11:33 14 2nd Quarter 03:27 11:33 14 Youchowns 1-1 3-4 15 Fourt-Down Conversions 1-2 1-3 3 Red-Zone Scores-Chances 1-1 3-4 16 Fourth-Down Sons Forsions 1-1 4-4 15 </td <td>Fair catch</td> <td>3</td> <td>3</td>	Fair catch	3	3
Net Yards Per Kickoff 41 45 Touchbacks 2 0 Fair Catch Yards 0 0 Punt returms: Number-Yads-TD 0-0-0 0-0-0 Average Per Return 0.0 0.0 Kickoff returms: Number-Yds-TD 4-52-0 2-42-0 Average Per Return 13.0 21.0 Interceptions: Number-Yds-TD 0-0-0 0 Fumble Returns: Number-Yds-TD 0-0-0 0 Possession Time 29:50 30:10 1st Quarter 01:19 04:41 2nd Quarter 09:45 05:15 Fundure Conversions 6-14 4-15 Fourth-Down Conversions 6-14 4-15 Fourth-Down Conversions 1-1 3-4 Touchdowns 1-1 3-4 Touchdowns 1-1 4-4 Field goals 0-1 2-4 PAT Kicks 2-2 1-1	KICKOFF-YARDS	4-256	4-232
Net Yards Per Kickoff 41 45 Touchbacks 2 0 Fair Catch Yards 0 0 Punt returns: Number-Yards-TD 0-0-0 0.0 Average Per Return 0.0 0.0 Kickoff returns: Number-Yds-TD 4-52-0 2-42-0 Average Per Return 13.0 21.0 Interceptions: Number-Yds-TD 0-0-0 0 Wiscellaneous Yards 0 0 Miscellaneous Yards 0 0 Persession Time 29:50 30:10 1st Quarter 03:27 11:33 4th Quarter 09:45 05:15 Fourth-Down Conversions 1-1 4-15 Fourth-Down Conversions 1-2 1-3 Red-Zone Scores-Chances 1-1 3-4 Touchdowns 1-1 4-4 Field goals 0-1 2-4 Sacks By: Number-Yards 1-7 1-8 PAT Kicks 2-2 1-1	Average Yards Per Kickoff	64.0	58.0
Fair Catch Yards 0 0 Punt returns: Number-Yards-TD 0.00 0.00 Average Per Return 0.0 0.0 Kickoff returns: Number-Yds-TD 4.52-0 2.42-0 Average Per Return 13.0 21.0 Interceptions: Number-Yds-TD 0-0-0 0-0-0 Fumble Returns: Number-Yds-TD 0-0-0 0.0 Furble Returns: Number-Yds-TD 0-00 0.0 Possession Time 29:50 30:10 1st Quarter 01:19 04:41 2nd Quarter 03:27 11:33 4th Quarter 09:45 05:15 Third-Down Conversions 6-14 4-15 Fourth-Down Conversions 1-1 3-4 Touchdowns 1-1 3-4 Field goals 0-1 2-4 Sacks By: Number-Yards 1-7 1-8 PAT Kicks 2-2 1-1	Net Yards Per Kickoff	41	45
Punt returns: Number-Yards-TD 0-0-0 0-0-0 Average Per Return 0.0 0.0 Kickoff returns: Number-Yds-TD 4-52-0 2-42-0 Average Per Return 13.0 21.0 Interceptions: Number-Yds-TD 0-0-0 2-1-0 Fumble Returns: Number-Yds-TD 0-0-0 0 Miscellaneous Yards 0 0 Possession Time 29:50 30:10 1st Quarter 10:19 04:41 2nd Quarter 06:19 06:15 Third-Down Conversions 6-14 4-15 Fourth-Down Conversions 1-1 3-4 Touchdowns 1-1 3-4 Touchdowns 1-1 1-4 Field Goals 1-7 1-8 PAT Kicks 2-2 1-1	Touchbacks	2	0
Average Per Return 0.0 0.0 Kickoff returns: Number-Yds-TD 4-52-0 2-42-0 Average Per Return 13.0 21.0 Interceptions: Number-Yds-TD 0-0-0 2-1-0 Fumble Returns: Number-Yds-TD 0-0-0 0 Miscellaneous Yards 0 0 0 Possession Time 29:50 30:10 30 1st Quarter 06:19 08:41 30 2nd Quarter 09:45 05:15 30:10 3rd Quarter 09:45 05:15 30:10 Third-Down Conversions 6-14 4.15 30 Fourth-Down Conversions 1-2 1.3 34 Touchdowns 1-1 3-4 34 Touchdowns 1-1 3-4 34 Field Goals 0-1 2-2 1-1	Fair Catch Yards	0	0
Kickof 4-52-0 2-42-0 Average Per Return 13.0 21.0 Interceptions: Number-Yds-TD 0-0-0 2-1-0 Fumble Returns: Number-Yds-TD 0-0-0 0 Miscellaneous Yards 0 0 Possession Time 29:50 30:10 1st Quarter 10:19 04:41 2nd Quarter 03:27 11:33 4th Quarter 09:45 05:15 Third-Down Conversions 6-14 4-15 Fourth-Down Conversions 1-1 3-4 Touchdowns 1-1 3-4 Field goals 0-1 2-4 Sacks By: Number-Yards 1-7 1-8 PAT Kicks 2-2 1-1	Punt returns: Number-Yards-TD	0-0-0	0-0-0
Kickoff returns: Number-Yds-TD 4-52-0 2-42-0 Average Per Return 13.0 21.0 Interceptions: Number-Yds-TD 0-0-0 2-1-0 Fumble Returns: Number-Yds-TD 0 0 Miscellaneous Yards 0 0 Possession Time 29:50 30:10 1st Quarter 10:19 04:41 2nd Quarter 03:27 11:33 4th Quarter 09:45 05:15 Third-Down Conversions 6-14 4-15 Fourth-Down Conversions 1-2 1-3 Red-Zone Scores-Chances 1-1 3-4 Touchdowns 1-1 4-4 Field goals 0-1 2-4 Sacks By: Number-Yads 1-7 1-8 PAT Kicks 2-2 1-1	Average Per Return	0.0	0.0
Interceptions: Number-Yds-TD 0-0-0 2-1-0 Fumble Returns: Number-Yds-TD 0-0-0 0-0-0 Miscellaneous Yards 0 0 Possession Time 29:50 30:10 1st Quarter 10:19 04:41 2nd Quarter 06:19 08:41 3rd Quarter 03:27 11:33 4th Quarter 09:45 05:15 Third-Down Conversions 6-14 4-15 Fourth-Down Conversions 1-2 1-3 Red-Zone Scores-Chances 1-1 3-4 Touchdowns 1-1 1-4 Field goals 0-1 2-4 Sacks By: Number-Yards 1-7 1-8 PAT Kicks 2-2 1-1 Field Goals 1-1 2-2	Kickoff returns: Number-Yds-TD	4-52-0	2-42-0
Fumble Returns: Number-Yds-TD 0-0-0 Miscellaneous Yards 0 0 Possession Time 29:50 30:10 1st Quarter 10:19 04:41 2nd Quarter 06:19 08:41 3rd Quarter 03:27 11:33 4th Quarter 09:45 05:15 Third-Down Conversions 6-14 4-15 Fourth-Down Conversions 1-1 3-4 Touchdowns 1-1 3-4 Touchdowns 1-1 4-4 Field goals 0-1 2-4 Sacks By: Number-Yards 1-7 1-8 PAT Kicks 2-2 1-1	Average Per Return	13.0	21.0
Fumble Returns: Number-Yds-TD 0-0-0 Miscellaneous Yards 0 0 Possession Time 29:50 30:10 1st Quarter 10:19 04:41 2nd Quarter 06:19 08:41 3rd Quarter 03:27 11:33 4th Quarter 09:45 05:15 Third-Down Conversions 6-14 4-15 Fourth-Down Conversions 1-1 3-4 Touchdowns 1-1 3-4 Touchdowns 1-1 4-4 Field goals 0-1 2-4 Sacks By: Number-Yards 1-7 1-8 PAT Kicks 2-2 1-1	Interceptions: Number-Yds-TD	0-0-0	2-1-0
Possession Time 29:50 30:10 1st Quarter 10:19 04:41 2nd Quarter 06:19 08:41 3rd Quarter 03:27 11:33 4th Quarter 09:45 05:15 Third-Down Conversions 6-14 4-15 Fourth-Down Conversions 1-2 1-3 Red-Zone Scores-Chances 1-1 3-4 Touchdowns 1-1 1-4 Field goals 0-1 2-4 Sacks By: Number-Yards 1-7 1-8 PAT Kicks 2-2 1-1 Field Goals 1-1 2-2	Fumble Returns: Number-Yds-TD	0-0-0	0-0-0
1st Quarter 10:19 04:41 2nd Quarter 06:19 08:41 3rd Quarter 03:27 11:33 4th Quarter 09:45 05:15 Third-Down Conversions 6-14 4-15 Fourth-Down Conversions 1-2 1-3 Red-Zone Scores-Chances 1-1 3-4 Touchdowns 1-1 1-4 Field goals 0-1 2-4 Sacks By: Number-Yards 1-7 1-8 PAT Kicks 2-2 1-1 Field Goals 1-1 2-2	Miscellaneous Yards	0	0
2nd Quarter 06:19 08:41 3rd Quarter 03:27 11:33 4th Quarter 09:45 05:15 Third-Down Conversions 6-14 4-15 Fourth-Down Conversions 1-2 1-3 Red-Zone Scores-Chances 1-1 3-4 Touchdowns 1-1 1-4 Field goals 0-1 2-4 Sacks By: Number-Yards 1-7 1-8 PAT Kicks 2-2 1-1 Field Goals 1-1 2-2	Possession Time	29:50	30:10
3rd Quarter 03:27 11:33 4th Quarter 09:45 05:15 Third-Down Conversions 6-14 4-15 Fourth-Down Conversions 1-2 1-3 Red-Zone Scores-Chances 1-1 3-4 Touchdowns 1-1 1-4 Field goals 0-1 2-4 Sacks By: Number-Yards 1-7 1-8 Field Goals 1-1 2-2	1st Quarter	10:19	04:41
3rd Quarter 03:27 11:33 4th Quarter 09:45 05:15 Third-Down Conversions 6-14 4-15 Fourth-Down Conversions 1-2 1-3 Red-Zone Scores-Chances 1-1 3-4 Touchdowns 1-1 1-4 Field goals 0-1 2-4 Sacks By: Number-Yards 1-7 1-8 Field Goals 1-1 2-2	2nd Quarter	06:19	08:41
Third-Down Conversions6-144-15Fourth-Down Conversions1-21-3Red-Zone Scores-Chances1-13-4Touchdowns1-11-4Field goals0-12-4Sacks By: Number-Yards1-71-8PAT Kicks2-21-1Field Goals1-12-2	3rd Quarter	03:27	11:33
Third-Down Conversions6-144-15Fourth-Down Conversions1-21-3Red-Zone Scores-Chances1-13-4Touchdowns1-11-4Field goals0-12-4Sacks By: Number-Yards1-71-8PAT Kicks2-21-1Field Goals1-12-2	4th Quarter	09:45	05:15
Fourth-Down Conversions 1-2 1-3 Red-Zone Scores-Chances 1-1 3-4 Touchdowns 1-1 1-4 Field goals 0-1 2-4 Sacks By: Number-Yards 1-7 1-8 PAT Kicks 2-2 1-1 Field Goals 1-1 2-2	Third-Down Conversions		
Red-Zone Scores-Chances1-13-4Touchdowns1-11-4Field goals0-12-4Sacks By: Number-Yards1-71-8PAT Kicks2-21-1Field Goals1-12-2	Fourth-Down Conversions	1-2	1-3
Field goals 0-1 2-4 Sacks By: Number-Yards 1-7 1-8 PAT Kicks 2-2 1-1 Field Goals 1-1 2-2	Red-Zone Scores-Chances	1-1	
Field goals 0-1 2-4 Sacks By: Number-Yards 1-7 1-8 PAT Kicks 2-2 1-1 Field Goals 1-1 2-2	Touchdowns	1-1	1-4
Sacks By: Number-Yards 1-7 1-8 PAT Kicks 2-2 1-1 Field Goals 1-1 2-2	Field goals		
PAT Kicks 2-2 1-1 Field Goals 1-1 2-2	Sacks By: Number-Yards	1-7	1-8
Field Goals 1-1 2-2	PAT Kicks		
	Field Goals		2-2
	Points off Turnover		0





FULL GAME

HOUSTON

RUSHING	No.	Gain	Loss	Net	TD	Lg	Avg
Alton McCaskill	14	84	6	78	0	20	5.6
Clayton Tune	7	51	8	43	0	24	6.1
Ta'Zhawn Henry	2	0	2	-2	0	0	-1.0
TEAM	3	0	4	-4	0	0	-1.3
Totals:	26	135	20	115	0	24	4.4

A١	JB	SU	RN

RUSHING			No.	G	ain	Lo	oss	N	et	TD) Lą	3	Avg
Tank Bigsby			16	1	01		5	9	6	0	32	2	6.0
Malcolm Johnson Jr.			2	1	24		0	2	4	0	14	1	12.0
Jarquez Hunter			5		18		1	1	7	0	8		3.4
Ja'Varrius Johnson			1		2		0	2	2	0	2		2.0
John Samuel Shenker			1		1		0	1	1	0	1		1.0
Keiondre Jones			0		0		0	0)	0	0		0.0
TEAM			1		0		3	-;	3	0	0		-3.0
Demetris Robertson			1		0		5	-!	5	0	0		-5.0
TJ Finley			2		0		7	-7		0	0		-3.5
· ·	Tota	s:	29	1	46	2	21	12	25	0	32	2	4.3
PASSING				Ċ-A	- I	Y	′ds	т	D	Lo	ong	S	Back
TJ Finley			1	9-3	7-0	2	227		1		51	Γ	1
	Tot	als:	1	9-3	7-0	2	227	-	1	;	51		1
						I	I					1	
RECEIVING			T	AR	No	. `	Yard	s	YA	C	TD	L	.ong
Tank Bigsby				6	5		68		8	6	0		51
John Samuel Shenker				5	5		54		3	2	0		41
Kobe Hudson			1	13	4		57		1	2	1		30
Demetris Robertson				2	2		15		-	1	0		10
Shedrick Jackson				4	2		13		1	1	0		9
Ja'Varrius Johnson				3	1		20		()	0		20
Tyler Fromm				1	0		0		()	0		0
Tar'Varish Dawson				1	0		0		()	0		0
Malcolm Johnson Jr.				1	0		0		()	0		0
	Tot	als:	3	36	19		227		14	0	1		51
PUNTING			N	о.	Yds	S	Avg		Loi	ng	In2	0	тв
Oscar Chapman			(6	230)	38.3		48	3	3		1
	Tot	als:	(6	230)	38.3		4	3	3		1
RETURNS		Pu	nt			Ki	icko	ff			Inter	ce	pt
	No	Yd	s	Lg	No) '	Yds	L	.g	No	o Ye	ds	Lg
Jarquez Hunter	0	0		0	2		42	2	22	0	()	0
Nehemiah Pritchett	0	0		0	0		0		0	1		1	1
Chandler Wooten	0	0		0	0		0		0	1	()	0
Totals:	0	0		0	2		42	2	22	2	- ·	1	1
FIELD GOALS	•	•	(Qtr	•	Tir	me		Di	st	R	es	ult
Ben Patton			2	2nd		03	:10		2	7	G	iO	DC
Ben Patton			:	3rd		12	:12		3	5	G	iO	DC
KICKOFFS			N	lo.	Y	arc	ds	A	٩vg		тв		ОВ
Evan McGuire				4		232	2	5	58.0)	0		0
ALL-PURPOSE			R	ush	n R	cv	K	2	PI	R	IR	Т	otal
Tank Bigsby				96	6	68	0		0		0	Γ	164
Jarquez Hunter				17		0	42	2	0		0		59
Kobe Hudson				0	Ę	57	0		0		0		57
John Samuel Shenker				1	Ę	54	0		0		0		55
			•				•					•	

PASSING		C-A	-1	Yds	Т	DL	.ong	Sack
Clayton Tune		26-4	D-1	283	2	2	27	1
Seth Green		0-1-	-1	0	(0	0	0
	Totals:	26-4	1-2	283	1	2	27	1
RECEIVING		TAR	No.	Yard	s	YAC	TD	Long
Nathaniel Dell		14	10	150)	79	0	27
Jake Herslow		8	5	65		13	1	26
Alton McCaskill		4	4	15		14	1	8
Christian Trahan		4	3	30		22	0	20
Jeremy Singleton		4	2	17		14	0	16
Ta'Zhawn Henry		4	2	6		2	0	4
Jaylen Erwin		2	0	0		0	0	0
Clayton Tune		1	0	0		0	0	0
	Totals:	41	26	283	}	144	2	27

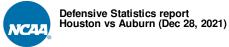
PUNTING			No.	Yds	Avg	Lo	ng	In20	тв
Laine Wilkins			4	143	35.8	4	3	1	0
	Tot	als:	4	143	35.8	4	3	1	0
RETURNS		Pun	t	H	Kickof	f	I	nterce	pt
	No	Yds	Lg	No	Yds	Lg	No	Yds	Lg
Ta'Zhawn Henry	0	0	0	2	34	21	0	0	0
Nathaniel Dell	0	0	0	1	11	11	0	0	0
Sedrick Williams	0	0	0	1	7	7	0	0	0
Totals:	0	0	0	4	52	21	0	0	0
FIELD GOALS			Qtr	т	ime	Di	st	Res	ult
Dalton Witherspoon			2nd	0	6:58	5	2	GO	DD

KICKOFFS	No.	Yard	s	Avg	тв	OB
Bubba Baxa	3	192		64.0	2	0
Kyle Ramsey	1	64		64.0	0	0
ALL-PURPOSE	Rush	Rcv	KR	PR	IR	Total
Nathaniel Dell	0	150	11	0	0	161
Alton McCaskill	78	15	0	0	0	93
Jake Herslow	0	65	0	0	0	65
Clayton Tune	43	0	0	0	0	43

FUMBLES

Houston - Alton McCaskill 1-0,Jeremy Singleton 1-0 Auburn - TEAM 1-0,TJ Finley 1-0





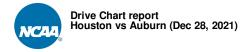
FULL GAME HOUSTON

#	Name	Solo	Ast	Total	Sacks-Yds	TFL-Yds	FF	FR-Yds	Int-Yds	BrUp	Blks	QBH
2	Deontay Anderson	3	6	9	0.0-0	0.0-0	1	0-0	0-0	0	0	1
32	Gervarrius Owens	4	4	8	0.0-0	1.5-5	0	0-0	0-0	0	0	0
3	Donavan Mutin	4	4	8	0.0-0	1.5-4	0	0-0	0-0	0	0	0
6	Damarion Williams	6	0	6	0.0-0	0.0-0	0	0-0	0-0	1	0	1
5	Hasaan Hypolite	3	2	5	0.0-0	0.0-0	0	0-0	0-0	0	0	0
96	Nelson Ceaser	3	2	5	0.0-0	0.5-2	0	0-0	0-0	0	0	0
0	Derek Parish	2	2	4	0.0-0	2.0-2	0	0-0	0-0	0	0	0
23	Art Green	3	0	3	0.0-0	0.0-0	0	0-0	0-0	0	0	0
13	Sedrick Williams	1	1	2	0.0-0	0.0-0	0	0-0	0-0	0	0	0
12	David Anenih	1	1	2	1.0-7	1.0-7	0	0-0	0-0	0	0	1
19	Alex Hogan	1	1	2	0.0-0	0.0-0	0	0-0	0-0	0	0	0
24	Malik Robinson	0	2	2	0.0-0	0.5-2	0	0-0	0-0	0	0	0
34	Demarcus Griffin-Taylor	1	0	1	0.0-0	0.0-0	0	0-0	0-0	0	0	0
31	William White	1	0	1	0.0-0	0.0-0	0	0-0	0-0	0	0	0
16	Jayce Rogers	1	0	1	0.0-0	0.0-0	0	0-0	0-0	0	0	0
73	Cam'Ron Johnson	1	0	1	0.0-0	0.0-0	0	0-0	0-0	0	0	0
40	Jordan Carmouche	0	1	1	0.0-0	0.0-0	0	0-0	0-0	0	0	0
	Totals	35	26	61	1.0-7	7.0-22	1	0-0	0-0	1	0	3

AUBURN

#	Name		Solo	Ast	Total	Sacks-Yds	TFL-Yds	FF	FR-Yds	Int-Yds	BrUp	Blks	QBH
31	Chandler Wooten		7	5	12	0.0-0	0.5-0	0	0-0	1-0	0	0	1
32	Wesley Steiner		3	3	6	0.0-0	0.0-0	0	0-0	0-0	0	0	1
21	Smoke Monday		4	1	5	0.0-0	1.0-6	0	0-0	0-0	0	0	0
35	Cam Riley		4	1	5	0.0-0	0.0-0	0	0-0	0-0	0	0	0
19	Bydarrius Knighten		2	3	5	0.0-0	0.5-1	0	0-0	0-0	0	0	0
25	Colby Wooden		1	3	4	0.0-0	0.0-0	0	0-0	0-0	0	0	0
1	Donovan Kaufman		3	0	3	0.0-0	0.0-0	1	0-0	0-0	0	0	0
14	Ro Torrence		3	0	3	0.0-0	0.0-0	1	0-0	0-0	1	0	0
28	Devin Guice		2	1	3	0.0-0	0.0-0	0	0-0	0-0	0	0	0
36	Jaylin Simpson		2	0	2	0.0-0	0.0-0	0	0-0	0-0	0	0	0
50	Marcus Harris		2	0	2	0.0-0	0.0-0	0	0-0	0-0	0	0	0
18	Nehemiah Pritchett		1	1	2	0.0-0	0.0-0	0	0-0	1-1	2	0	0
25	Caylin Newton		1	0	1	0.0-0	0.0-0	0	0-0	0-0	0	0	0
37	Romello Height		1	0	1	0.0-0	0.0-0	0	0-0	0-0	0	0	2
13	Ladarius Tennison		1	0	1	0.0-0	0.0-0	0	0-0	0-0	0	0	0
55	Eku Leota		1	0	1	1.0-8	1.0-8	0	0-0	0-0	0	0	1
89	J.J. Pegues		1	0	1	0.0-0	0.0-0	0	0-0	0-0	0	0	0
22	Trey Elston		1	0	1	0.0-0	0.0-0	0	0-0	0-0	0	0	1
29	Derick Hall		0	1	1	0.0-0	0.5-1	0	0-0	0-0	0	0	0
96	Garrison Walker		0	1	1	0.0-0	0.5-1	0	0-0	0-0	0	0	0
90	Tony Fair		0	0	0	0.0-0	0.0-0	0	0-0	0-0	0	0	1
		Totals	40	20	60	1.0-8	4.0-17	2	0-0	2-1	3	0	7





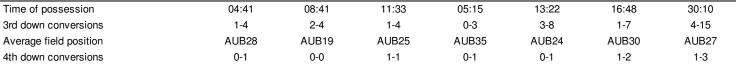
HOUSTON

			Drive Start	ed		Drive E	Ended	Consu	med
Team	Qtr	Spot	Time	Obtained	Spot	Time	How lost	PI - Yds	TOP
HOU	1st	HOU13	14:57	Kickoff	AUB00	08:46	*TOUCHDOWN	12 - 87	06:11
HOU		HOU30	07:52	Punt	HOU28	06:56	Punt	32	00:56
HOU		HOU12	05:30	Punt	HOU45	02:21	Punt	5 - 33	03:09
HOU	2nd	HOU20	11:08	Downs	AUB35	06:58	*FIELD GOAL	9 - 45	04:10
HOU		HOU22	03:04	Kickoff	HOU42	01:36	Punt	4 - 20	01:28
HOU		HOU15	00:35	Punt	HOU17	00:00	End of half	1 - 2	00:35
HOU	3rd	HOU23	12:07	Kickoff	HOU45	10:12	Punt	5 - 22	01:55
HOU		HOU22	03:47	Kickoff	HOU37	02:28	Interception	3 - 15	01:19
HOU		HOU35	00:03	Punt	AUB28	13:17	Downs	7 - 37	01:46
HOU	4th	HOU06	09:47	Punt	HOU48	07:47	Interception	5 - 42	02:00
HOU		HOU20	06:47	Punt	AUB00	03:27	*TOUCHDOWN	8 - 80	03:20
HOU		AUB33	02:42	Downs	AUB25	00:00	End of half	6 - 8	02:42

Houston	Q1	Q2	Q3	Q4	H1	H2	Total
Time of possession	10:19	06:19	03:27	09:45	16:38	13:12	29:50
3rd down conversions	2-5	0-2	1-3	3-4	2-7	4-7	6-14
Average field position	HOU18	HOU19	HOU27	HOU31	HOU19	HOU29	HOU24
4th down conversions	1-1	0-0	0-1	0-0	1-1	0-1	1-2

AUBURN

			Drive S	tarted			Dri	ve Ende	ed	Consu	med
Team	Qtr	Spot	Time	Obta	ined	Spot	Time		How lost	PI - Yds	TOP
AUB	1st	AUB23	08:40	Kic	koff	AUB22	07:52		Punt	31	00:48
AUB		AUB35	06:56	Ρι	unt	AUB42	05:30		Punt	3 - 7	01:26
AUB		AUB25	02:21	Ρι	unt	HOU20	11:08		Downs	12 - 55	06:13
AUB	2nd	AUB23	06:52	Kic	koff	HOU10	03:10		*FIELD GOAL	8 - 67	03:42
AUB		AUB15	01:36	Ρι	unt	HOU48	00:35		Punt	7 - 37	01:01
AUB	3rd	AUB25	15:00	Kic	koff	HOU18	12:12		*FIELD GOAL	7 - 57	02:48
AUB		AUB22	10:12	Ρι	unt	HOU00	03:52		*TOUCHDOWN	11 - 78	06:20
AUB		AUB28	02:28	Interc	eption	HOU45	00:03		Punt	5 - 27	02:25
AUB	4th	AUB28	13:17	Dov	wns	AUB49	09:47		Punt	5 - 21	03:30
AUB		HOU49	07:47	Interc	eption	HOU48	06:47		Punt	3 - 1	01:00
AUB		AUB25	03:27	Kic	koff	AUB33	02:42		Downs	4 - 8	00:45
Auburn				Q1	Q2	Q3		Q4	H1	H2	Total
Time of pos	ssession			04:41	08:41	11:33		05:15	13:22	16:48	30:10

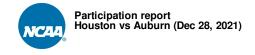






			Drive Sta	rted		Drive E	Ended	Consu	ned
Team	Qtr	Spot	Time	Obtained	Spot	Time	How lost	PI - Yds	TOP
HOU	1st	HOU13	14:57	Kickoff	AUB00	08:46	*TOUCHDOWN	12 - 87	06:11
AUB		AUB23	08:40	Kickoff	AUB22	07:52	Punt	31	00:48
HOU		HOU30	07:52	Punt	HOU28	06:56	Punt	32	00:56
AUB		AUB35	06:56	Punt	AUB42	05:30	Punt	3 - 7	01:26
HOU		HOU12	05:30	Punt	HOU45	02:21	Punt	5 - 33	03:09
AUB		AUB25	02:21	Punt	HOU20	11:08	Downs	12 - 55	06:13
HOU	2nd	HOU20	11:08	Downs	AUB35	06:58	*FIELD GOAL	9 - 45	04:10
AUB		AUB23	06:52	Kickoff	HOU10	03:10	*FIELD GOAL	8 - 67	03:42
HOU		HOU22	03:04	Kickoff	HOU42	01:36	Punt	4 - 20	01:28
AUB		AUB15	01:36	Punt	HOU48	00:35	Punt	7 - 37	01:01
HOU		HOU15	00:35	Punt	HOU17	00:00	End of half	1 - 2	00:35
AUB	3rd	AUB25	15:00	Kickoff	HOU18	12:12	*FIELD GOAL	7 - 57	02:48
HOU		HOU23	12:07	Kickoff	HOU45	10:12	Punt	5 - 22	01:55
AUB		AUB22	10:12	Punt	HOU00	03:52	*TOUCHDOWN	11 - 78	06:20
HOU		HOU22	03:47	Kickoff	HOU37	02:28	Interception	3 - 15	01:19
AUB		AUB28	02:28	Interception	HOU45	00:03	Punt	5 - 27	02:25
HOU		HOU35	00:03	Punt	AUB28	13:17	Downs	7 - 37	01:46
AUB	4th	AUB28	13:17	Downs	AUB49	09:47	Punt	5 - 21	03:30
HOU		HOU06	09:47	Punt	HOU48	07:47	Interception	5 - 42	02:00
AUB		HOU49	07:47	Interception	HOU48	06:47	Punt	3 - 1	01:00
HOU		HOU20	06:47	Punt	AUB00	03:27	*TOUCHDOWN	8 - 80	03:20
AUB		AUB25	03:27	Kickoff	AUB33	02:42	Downs	4 - 8	00:45
HOU		AUB33	02:42	Downs	AUB25	00:00	End of half	6 - 8	02:42





HOUST	ON		AUBUF	RN		
Pos	##	OFFENSE	Pos	##	OFFENSE	
Pos	##	DEFENSE	Pos	##	DEFENSE	

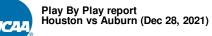
Houston

0-Parish, Derek, 1-Dell, Nathaniel, 2-Anderson, Deontay, 3-Tune, Clayton, 3-Mutin, Donavan, 4-Henry, Ta'Zhawn, 5-Hypolite, Hasaan, 6-Williams, Damarion, 10-Nwankwo, Chidozie, 12-Anenih, David, 13-Williams, Sedrick, 13-Singleton, Jeremy, 15-Erwin, Jaylen, 16-Rogers, Jayce, 17-Green, Seth, 19-Hogan, Alex, 22-Wilkins, Laine, 22-McCaskill, Alton, 23-Green, Art, 24-Robinson, Malik, 31-White, William, 32-Owens, Gervarrius, 34-Griffin-Taylor, Demarcus, 39-Lewis, Shaun, 40-Carmouche, Jordan, 41-Baxa, Bubba, 47-Witherspoon, Dalton, 51-Ramsey, Kyle, 57-Gateley, Gavin, 64-Bardwell, Dennis, 65-Russey, Kody, 73-Johnson, Cam'Ron, 85-Trahan, Christian, 87-Herslow, Jake, 96-Ceaser, Nelson

Auburn

0-Robertson, Demetris, 1-Kaufman, Donovan, 1-Finley, TJ, 3-Dawson, Tar'Varish, 4-Bigsby, Tank, 5-Hudson, Kobe, 6-Johnson, Ja'Varrius, 11-Jackson, Shedrick, 12-Cohen, Sammy, 13-Tennison, Ladarius, 14-Torrence, Ro, 16-Johnson Jr., Malcolm, 16-Askew, Malcolm, 18-Pritchett, Nehemiah, 19-Knighten, Bydarrius, 20-Bridges, Cayden, 21-Monday, Smoke, 22-Elston, Trey, 24-Reed Jr., Eric, 25-Wooden, Colby, 25-Newton, Caylin, 27-Hunter, Jarquez, 28-Guice, Devin, 29-Hall, Derick, 31-Wooten, Chandler, 32-Steiner, Wesley, 33-Willis, Joko, 35-Riley, Cam, 36-Simpson, Jaylin, 37-Height, Romello, 40-King, Landen, 46-Levant, Jake, 47-Shenker, John Samuel, 50-Irvin, Jalil, 50-Harris, Marcus, 51-Lester, Barton, 55-Leota, Eku, 58-Jones, Keiondre, 65-Jackson, Alec, 67-Quattlebaum, Jacob, 68-Troxell, Austin, 71-Council, Brandon, 77-Zierer, Kilian, 84-McFadden, Jackson, 85-Fromm, Tyler, 86-Deal, Luke, 87-Frazier, Brandon, 89-Pegues, J.J., 90-Fair, Tony, 91-Chapman, Oscar, 93-McGuire, Evan, 96-Walker, Garrison, 96-Patton, Ben, 99-Moultry, T.D.





1ST DOWN

#1 D.Kaufman

P1

P2

R3

P4

R5

P1 R2

		1st Quarter
Aubu	rn wins to	pss and defers; HOU will receive; AUB will defend South end-zone.
		#93 E.McGuire kickoff 65 yards to the HOU00 #4 T.Henry return 13 yards to the HOU13 (#25 C.Newton).
Hous	ston driv	e starts at 14:57
1-10	HOU13	#3 C.Tune pass complete to #85 C.Trahan for 10 yards to the HOU23 (#28 D.Guice; #31 C.Wooten), 1ST
1-10	HOU23	#3 C.Tune pass complete to #1 N.Dell for 9 yards to the HOU32 (#28 D.Guice).
2-1	HOU32	#22 A.McCaskill rush for 6 yards loss to the HOU26 (#21 S.Monday).
3-7	HOU26	PENALTY HOU False Start (#65 K.Russey) 5 yards from HOU26 to HOU21. NO PLAY.
3-12	HOU21	#3 C.Tune pass complete to #1 N.Dell for 18 yards to the HOU39, End Of Play, 1ST DOWN.
		#22 A.McCaskill rush for 20 yards gain to the AUB41 fumbled by #22 A.McCaskill at AUB45 forced by #1
		recovered by HOU #22 A.McCaskill at AUB41, End Of Play, 1ST DOWN.
1-10	AUB41	#3 C.Tune rush for 4 yards gain to the AUB37 (#37 R.Height), out of bounds.
2-6	AUB37	#3 C.Tune pass complete to #1 N.Dell for 3 yards to the AUB34 (#36 J.Simpson).
3-3	AUB34	#3 C.Tune pass complete to #4 T.Henry for 2 yards to the AUB32 (#21 S.Monday).
4-1	AUB32	#3 C.Tune pass complete to #1 N.Dell for 27 yards to the AUB05 (#35 C.Riley), 1ST DOWN.
1-G	AUB05	#22 A.McCaskill rush for 0 yards to the AUB05 (#21 S.Monday).

- #3 C.Tune pass incomplete to #85 C.Trahan QB hurried by #37 R.Height. AUB05 2-G
- 3-G AUB05 #3 C.Tune pass complete to #22 A.McCaskill for 5 yards to the AUB00 TOUCHDOWN, clock 08:46.
 - AUB03 #47 D.Witherspoon kick attempt good.

Houston 7, Auburn 0.

12 plays, 87 yards, 06:11 #41 B.Baxa kickoff 62 yards to the AUB03 #27 J.Hunter return 20 yards to the AUB23 (#34 D.Griffin-Taylor).

Auburn drive starts at 08:40

1-10 AUB23 #4 T.Bigsby rush for 1 yard loss to the AUB22 (#0 D.Parish).

- #1 T.Finley pass incomplete to #6 J.Johnson. 2-11 AUB22
- 3-11 AUB22 #1 T.Finley pass incomplete to #5 K.Hudson QB hurried by #12 D.Anenih.
- 4-11 AUB22 #91 O.Chapman punt 48 yards to the HOU30 fair catch by #6 D.Williams at HOU30.
 - 3 plays, -1 yards, 00:48

Houston drive starts at 07:52

1-10 HOU30 #3 C.Tune pass incomplete to #15 J.Erwin.

- 2-10 HOU30 #4 T.Henry rush for 2 yards loss to the HOU28 (#29 D.Hall; #96 G.Walker).
- 3-12 HOU28 #3 C.Tune pass incomplete to #1 N.Dell.
- 4-12 HOU28 #22 L.Wilkins punt 37 yards to the AUB35, out of bounds.
 - 3 plays, -2 yards, 00:56

Auburn drive starts at 06:56

- 1-10 AUB35 #1 T.Finley pass complete to #4 T.Bigsby for 3 yards loss to the AUB32 (#32 G.Owens; #0 D.Parish).
- 2-13 AUB32 #4 T.Bigsby rush for 10 yards gain to the AUB42 (#6 D.Williams).
- AUB42 #1 T.Finley pass incomplete to #5 K.Hudson QB hurried by #2 D.Anderson. 3-3
- AUB42 #91 O.Chapman punt 46 yards to the HOU12 fair catch by #6 D.Williams at HOU12. 4-3
 - 3 plays, 7 yards, 01:26

Houston drive starts at 05:30

1-10 HOU12 #3 C.Tune pass complete to #22 A.McCaskill for 3 yards to the HOU15 (#21 S.Monday), out of bounds.

- HOU15 #3 C.Tune rush for 24 yards gain to the HOU39 (#50 M.Harris), 1ST DOWN. 2-7
- 1-10 HOU39 #3 C.Tune pass complete to #22 A.McCaskill for 1 yard loss to the HOU38 (#19 B.Knighten; #31 C.Wooten).
- 2-11 HOU38 #3 C.Tune pass complete to #87 J.Herslow for 3 yards to the HOU41 (#14 R.Torrence), out of bounds.
- HOU41 #3 C.Tune pass complete to #4 T.Henry for 4 yards to the HOU45 (#25 C.Wooden; #35 C.Riley). 3-8 4-4
 - HOU45 #22 L.Wilkins punt 30 yards to the AUB25 fair catch by #6 J.Johnson at AUB25. 5 plays, 33 yards, 03:09

Auburn drive starts at 02:21

1-10 AUB25 #4 T.Bigsby rush for 8 yards gain to the AUB33 (#0 D.Parish).

~ ~		HI T Chaless makes and			$- \Lambda (1 \square \square \square \square \square (1 \square \square$	
2-2		π I I FINIAV hass cor	$nni \Delta t \Delta \pi n \pi n H H H A G$	ion for 5 varge to the	- ALIRKS (#321-1)WANS)	
~ ~	AOD00	π 1 1 1 1 1 1 0 0 0 0 0 0 0 0 0 0 0 0 0	$\pi \mu \nu $		e AUB38 (#32 G.Owens)	

- 1-10 AUB38 #16 M.Johnson Jr. rush for 10 yards gain to the AUB48 (#32 G.Owens), 1ST DOWN.
- 1-10 AUB48 #4 T.Bigsby rush for 1 yard gain to the AUB49 (#13 S.Williams).
- AUB49 #4 T.Bigsby rush for 3 yards gain to the HOU48 (#2 D.Anderson). 2-9

(11:24) Timeout by HOU.

		Time		1st D	owns		Conve	ersions			
Summary	Score	Poss	R	Р	Х	Т	3rd	4td	Rushing	Passing	Penalties
Houston	7	10:19	2	3	0	5	2-5	1-1	6-40	11-14-0-83	1-5
Auburn	0	04:41	1	1	0	2	0-2	0-0	6-31	2-5-0-2	0-0



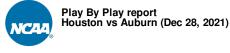


7-0

FIRST QUARTER									H	IOU				AU	В	
Score										7				0		
FIRST DOWNS										5				2		
RUSHES-YARDS (NET)								6	6-40				6-3	1	
PASSING YDS (NET)										83				2		
Passes Cmp-Att-Int									11	-14-0				2-5-	0	
TOTAL OFFENSE PLA	YS-YA	RDS							20)-123				11-3	33	
Fumble Returns-Yards										0-0				0-0)	
Punt Returns-Yards										0-0				0-0)	
Kickoff Returns-Yards									1	-13				1-2	0	
Interception Returns-Ya	ırds									0-0				0-0)	
Punts (Number-Avg)									2-	33.5				2-47	.0	
Fumbles-Lost										1-0				0-0)	
Penalties-Yards										1-5				0-0)	
Possession Time									1	0:19				04:4	1	
Third-Down Conversion	s								2	of 5				0 of	2	
Fourth-Down Conversio	ns								1	of 1				0 of	0	
Red-Zone Scores-Chan	ces									1-1				0-1		
		HOUS	TON								AUB	JRN				
Rushing	No.	Gain	Loss	Net	TD	Lg	Avg		Rushing	No.	Gain	Loss	Net	TD	Lg	Avg
Clayton Tune	2	28	0	28	0	24	14.0		Tank Bigsby	5	22	1	21	0	10	4.2
Alton McCaskill	3	20	6	14	0	20	4.7		Malcolm Johnson Jr.	1	10	0	10	0	10	10.0
Ta'Zhawn Henry	1	0	2	-2	0	0	-2.0									
Passing	C-A	-1	Yds	TD	Lon	g	Sack		Passing	C-A-I	١	/ds ·	TD	Lon	g	Sack
Clayton Tune	11-14	4-0	83	1	27	,	0	•	TJ Finley	2-5-0		2	0	5		0
Receiving	TAR	No.	Yards	YA	C	TD	Long		Receiving	TAR	No.	Yards	S Y	AC	TD	Long
Nathaniel Dell	5	4	57	4	0	0	27		Kobe Hudson	3	1	5		1	0	5
Alton McCaskill	3	3	7	g)	1	5		Tank Bigsby	1	1	-3	1	2	0	0
Ta'Zhawn Henry	2	2	6	2	2	0	4		Ja'Varrius Johnson	1	0	0		0	0	0
Christian Trahan	2	1	10	4	Ļ	0	10									
Punting	No.	Yds	Avg	Lor	ıg	In20	тв		Punting	No.	Yds	Avg	Lo	ng	In20	тв
Laine Wilkins	2	67	33.5	37	,	0	0		Oscar Chapman	2	94	47.0	4	8	1	0
Punt Returns	No.		Yards	-	ΓD	L	.ong		Punt Returns	No.		Yards		TD	I	ong
Kick Returns	No.		Yards	-	ГD	L	.ong		Kick Returns	No.		Yards		TD	I	ong
Ta'Zhawn Henry	1		13		0		13		Jarquez Hunter	1		20		0		20
Tackles	UA	-A	Total		Sacks	;	TFL		Tackles	UA-	4	Total		Sacks	5	TFL
Derek Parish	2-	1	3		0.0		1.5		Smoke Monday	4-0		4		0.0		1.0
Gervarrius Owens	2-	1	3		0.0		0.5		Cam Riley	1-1		2		0.0		0.0
Damarion Williams	1.	0	1		0.0		0.0		Chandler Wooten	0-2		2		0.0		0.5
Demarcus Griffin-Taylor	r 1-	0	1		0.0		0.0		Devin Guice	1-1		2		0.0		0.0
Qtr Time Scoring Pl	-															V-H

1st 08:46 HOU - #22 A.McCaskill 5 yd pass from #3 C.Tune (#47 D.Witherspoon kick), 12-87, 06:11





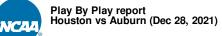
					2nc	l Quarter				
1-10 HOU38	#0 D.Roberts	son rush fo	r 5 yards	loss to the	e HOU43 (#	3 D.Mutin; #	32 G.Owen	Villiams), 1ST DO s).	WN.	P3
3-5 HOU33	#1 T.Finley p PENALTY He #4 T.Bigsby	OU Offside	(#10 C.N	wankwo)	5 yards fror	n HOU33 to	HOU28, 1S	T DOWN. NO PL	AY.	X4
2-2 HOU20 3-2 HOU20	#1 T.Finley p #4 T.Bigsby (11:24) Time	rush for 0 y	ards to th	5 K.Hudso ne HOU20	on. (#40 J.Car	mouche; #24	M.Robinso	on).		
4-2 HOU20	#1 T.Finley p	bass incom	plete. The	e previous Y: #1 T.Fii	play is und nley pass co	er review. Th omplete to #	ne ruling on I 1 S.Jackso	the field has bee on for 3 yards to t	en overturned. The p he HOU17, End Of	bass was Play, 1ST
	,				12 plays,	55 yards, 06	5:13			
	re starts at 11 #3 C.Tune rt		ards dair	to the HC) 33 (#32)	N Steiner) 1	ST DOWN			R6
1-10 HOU33	#3 C.Tune p	ass incomp	olete to #4	T.Henry.						
2-10 HOU33	#22 A.McCa #22 A.McCa	skill rush fo skill rush fo	r 11 yard r 7 yards	s gain to th	he HOU44 (△ Δ1 IB49 (#	(#19 B.Knigh 31 C.Wooter	ten), 1ST E	OWN.		R7
2-3 AUB49	#3 C.Tune p R.Torrence (ass comple #14 R.Tori	ete to #13 ence), οι	J.Singleto It of bound	on for 16 ya ds, 1ST DO	rds to the Al WN.	JB33 fumble		eton at AUB35 force	ed by #14 P8
1-10 AUB33 2-10 AUB33	#3 C.Tune p #3 C.Tune ru AUB43. NO I	ush for 0 ya	olete to #1 ards to the	5 J.Erwin AUB33 (broken up #21 S.Mono	by #18 N.Pri Jay) PENALT	Chett QB hi Y HOU Hol	urried by #55 E.L ding (#65 K.Russ	eota. sey) 10 yards from A	AUB33 to
2-20 AUB43	#3 C.Tune p	ass comple	te to #22	A.McCas	kill for 8 yar	ds to the AU	B35 (#13 L.	.Tennison).		
3-12 AUB35 4-12 AUB35	#3 C.Tune p #47 D.Withe	ass incomp rspoon field	d doal atte	37 J.Hersk empt from	ow. 52 vards G	OOD. clock	06:58.			
			geen ente		Houston	10, Auburr	0.			
	#51 K Bams	ev kickoff 6	4 vards t	the ΔLIR		45 yards, 04 Inter return (the AUB23 (#31	W White)	
	e starts at 06:	52	•				-2 yarus to		vv (mc).	
	#1 T.Finley p #1 T.Finley p					to the ALI	227 (#1Q Δ	Hogan)		
								areen), 1ST DOW	/N.	P5
							11 (#96 N.C	Ceaser), 1ST DO	WN.	P6
2-9 HOU10	#4 T.Bigsby #27 J.Hunter	r rush for 0	yards to	the HOU1	0 (#3 D.Mu	tin; #2 D.And	lerson).			
3-9 HOU10	#1 T.Finley p	bass incom	plete to #	11 S.Jack	son QB hur	ried by #6 D	Williams.			
4-9 HOUIU	#96 B.Pattor	i liela goal	allempt in	$\frac{01127}{2}$ yai		10, Auburr	3.			
					8 plays, i	67 yards, 03	:42			A
Houston driv	#93 E.McGu or starts at 03/		64 yards t	o the HOL	J01 #4 I.He	enry return 2	1 yards to ti	he HOU22 (#35 (C.Riley).	
1-10 HOU22	#22 A.McCa	skill rush fo								R9
	#3 C.Tune p #3 C.Tune s	acked for lo	oss of 8 y				47 (#35 C.F	Riley).		
3-10 HOU39	(01:49) Time #22 A.McCa			gain to the	e HOU42 (#	21 S.Monda	v: #19 B.Kr	niahten).		
	#22 L.Wilkins				fair catch by	/ #6 J.Johns	on at AUB1			
Auburn drive	starts at 01:	36			4 plays, 2	20 yards, 01	:28			
			ete to #5	K.Hudson	for 30 yard	s to the AUE	45 (#16 J.F	Rogers), out of bo	ounds, 1ST DOWN.	P7
1-10 AUB45	#1 T.Finley p #1 T.Finley p	bass incom	plete to #	5 K.Hudso	n. In for 5 vo	de te the Al	IDEO (#22 A	Groop		
3-5 HOU50	#1 T.Finley p	ass compl	ete to $#0$	7 J.Shenke	er for 5 yard	is to the HO	J45 (#6 D.V	Villiams), out of b	ounds, 1ST DOWN.	P8
1-10 HOU45									,	
2-10 HOU45		bass incom	plete to #							
3-10 HOU45	#1 T.Finley p Auburn rush	bass incom	plete to # plete to #	11 S.Jack	son.	/ Auburn at I	IOU45 reco	overed by AUB #1	T.Finley at HOU48	
3-10 HOU45	#1 T.Finley p Auburn rush Play. (00:44) Time	bass incom bass incom for 3 yards cout by HO	plete to # plete to # loss to th U.	11 S.Jack ne HOU48	son. fumbled by	/ Auburn at I	IOU45 reco	vered by AUB #1	T.Finley at HOU48	
3-10 HOU45	#1 T.Finley p Auburn rush Play.	bass incom bass incom for 3 yards cout by HO	plete to # plete to # loss to th U.	11 S.Jack ne HOU48	son. fumbled by 115.	/ Auburn at H 37 yards, 01		vered by AUB #1	T.Finley at HOU48	
3-10 HOU45 4-13 HOU48 Houston driv	#1 T.Finley p Auburn rush Play. (00:44) Time #91 O.Chapi re starts at 00	bass incom bass incom for 3 yards eout by HO man punt 3 ::35	plete to # plete to # loss to th U. 3 yards to	11 S.Jack ne HOU48 o the HOU	son. fumbled by 115. <i>7 plays,</i> 3	37 yards, 01	:01	vered by AUB #1	T.Finley at HOU48	
3-10 HOU45 4-13 HOU48 Houston driv	#1 T.Finley p Auburn rush Play. (00:44) Time #91 O.Chapi	bass incom bass incom for 3 yards eout by HO man punt 3 ::35	plete to # plete to # loss to th U. 3 yards to	11 S.Jack ne HOU48 o the HOU	son. fumbled by 115. <i>7 plays, 3</i> e HOU17 (#	37 yards, 01	:01 s).	vered by AUB #1	T.Finley at HOU48	
3-10 HOU45 4-13 HOU48 Houston driv 1-10 HOU15	#1 T.Finley p Auburn rush Play. (00:44) Time #91 O.Chapi ve starts at 00 #22 A.McCa	bass incom bass incom for 3 yards eout by HO man punt 3 0:35 skill rush fo Time	plete to # plete to # loss to th U. 3 yards to r 2 yards	11 S.Jack ne HOU48 o the HOU	son. fumbled by 115. <i>7 plays, 3</i> e HOU17 (# <i>1 plays,</i>	37 yards, 01 t89 J.Pegues 2 yards, 00:	:01 s).	-		, End Of
3-10 HOU45 4-13 HOU48 Houston driv 1-10 HOU15 Summary	#1 T.Finley p Auburn rush Play. (00:44) Time #91 O.Chapi re starts at 00 #22 A.McCa Score	bass incom pass incom for 3 yards cout by HO man punt 3 0:35 skill rush fo Time Poss	plete to # plete to # closs to th U. 3 yards to r 2 yards R	11 S.Jack ne HOU48 o the HOU gain to the 1st Down P	son. fumbled by 115. <i>7 plays, 3</i> e HOU17 (1 <i>1 plays,</i> ns X T	37 yards, 01 89 J.Pegue: 2 yards, 00: Conve 3rd	:01 5). 35 ersions 4td	Rushing	Passing	, End Of Penalties
3-10 HOU45 4-13 HOU48 Houston driv 1-10 HOU15	#1 T.Finley p Auburn rush Play. (00:44) Time #91 O.Chapi ve starts at 00 #22 A.McCa	bass incom bass incom for 3 yards eout by HO man punt 3 0:35 skill rush fo Time	plete to # plete to # loss to th U. 3 yards to r 2 yards	11 S.Jack ne HOU48 o the HOU gain to the 1st Down P	son. fumbled by 115. <i>7 plays, 3</i> e HOU17 (1 <i>1 plays,</i> ns	37 yards, 01 89 J.Pegues 2 yards, 00: Conve	01 3). 35 vrsions	-		, End Of

POWERED BY genius sports



SECOND QUARTER							H	วบ				AUB		
Score								3				3		
FIRST DOWNS								4				6		
RUSHES-YARDS (NE	ET)						7-	45				6-1		
PASSING YDS (NET))						3	32				126		
Passes Cmp-Att-Int							3-	6-0				8-15-0	0	
TOTAL OFFENSE PL	AYS-YAR	DS					13	-77				21-12	7	
Fumble Returns-Yards	5						0	-0				0-0		
Punt Returns-Yards							0	-0				0-0		
Kickoff Returns-Yards	;						1-	21				1-22		
Interception Returns-Y	ards						0	-0				0-0		
Punts (Number-Avg)							1-4	3.0				1-33.0	C	
Fumbles-Lost							1	-0				1-0		
Penalties-Yards							2-	15				0-0		
Possession Time							06	:19				08:41		
Third-Down Conversio	ns						0 0	of 2				3 of 6	6	
Fourth-Down Conversi	ions						0 0	of 0				0 of 1	I	
Red-Zone Scores-Cha	inces						0	-0				1-1		
	H	IOUS	TON						AUB	URN				
Rushing	No.	Gain	Loss	Net 1	D Lg	Avg	Rushing	No.	Gain	Loss	Net	TD	Lg	Avg
Alton McCaskill	5	40	0	40	0 17	8.0	Tank Bigsby	3	9	0	9	0	8	3.0
Clayton Tune	2	13	8	5	0 13	2.5	Jarquez Hunter	1	0	0	0	0	0	0.0
							TJ Finley	0	0	0	0	0	0	0.0
							TEAM	1	0	3	-3	0	0	-3.0
Passing	C-A-I	١	/ds T	D L	ong	Sack	Passing	C-A-	·I	Yds	TD	Long	g	Sack
Clayton Tune	3-6-0		32 ()	16	1	TJ Finley	8-15-	-0	126	0	51		0
Receiving	TAR	No.	Yards	YAC	TD	Long	Receiving	TAR	No.	Yards	YA	C	TD	Long
Jeremy Singleton	1	1	16	12	0	16	Tank Bigsby	2	2	62	6	7	0	51
Alton McCaskill	1	1	8	5	0	8	Kobe Hudson	5	2	40	1	1	0	30
Jake Herslow	2	1	8	3	0	8	Demetris Robertson	2	2	15	-	1	0	10
Ta'Zhawn Henry	1	0	0	0	0	0	John Samuel Shenker	1	1	5	()	0	5
Punting	No.	Yds	Avg	Long	In20	тв	Punting	No.	Yds	Avg	Lor	ng	In20	тв
Laine Wilkins	1	43	43.0	43	1	0	Oscar Chapman	1	33	33.0	33	}	1	0
Punt Returns	No.		Yards	TD	I	Long	Punt Returns	No.		Yards		TD	L	ong
Kick Returns	No.		Yards	TD		Long	Kick Returns	No.		Yards	-	TD	L	ong
Ta'Zhawn Henry	1		21	0		21	Jarguez Hunter	1		22		0		22
Tackles	UA-A		Total	Sac	cks	TFL	Tackles	UA-	Α	Total		Sacks		TFL
Art Green	3-0	-	3	0.		0.0	Bydarrius Knighten	1-1		2		0.0		0.0
Damarion Williams	2-0		2	0.		0.0	Cam Riley	2-0		2		0.0		0.0
Donavan Mutin	0-2		2	0.		0.5	Chandler Wooten	1-0		1		0.0		0.0
Nelson Ceaser	2-0		2	0.		0.0	Devin Guice	1-0		1		0.0		0.0
Qtr Time Scoring			-	0.	~	0.0						0.0		0.0 V-Н
	-	0000		0.45.04	1.10									
2nd 06:58 HOU - #4		spoon	i 5∠ yu FG	, 9-45, 04	+.10									3-0





3rd Quarter

Houston Auburn	0 10	03:27 11:33	0	2	0	2	0-1	0-0	3-9	3-6-1-37	2-10	
Summary	Score	Time Poss	R	1st Do P	Х	Т	3rd	ersions 4td	Rushing	Passing	Penaltie	es
	5 #22 A.McCa	skill rush fo	or 4 yards	0		U39 (#31		,				
Houston dri	ve starts at 00):03	•		5		yards, 02:					
	5 #1 T.Finley p 5 #91 O.Chap											
2-5 HOU4	4 #1 T.Finley	bass compl	ete to #47	7 J.Shen	ker for							
	7 #16 M.Johns 9 #1 T.Finley p								unds, 1ST DOW	N.		R14
1-10 AUB28	8 #4 T.Bigsby	rush for 9 y										
Auburn driv	e starts at 02:			_			yards, 01:					
2-15 HUU3									om AUB43 to AUE	ett return 33 yard 328.	IS LO LITE	
1-15 HOU3	7 #3 C.Tune p	ass comple	ete to #85	C.Traha	an for () yards to	the HOU3	7 (#31 C.W	ooten).	ott roture 00 vord	la ta tha	
1-10 HOU4	2 PENALTY H	OU False S	Start (#64	D.Bardw	/ell) 5 y	yards from	n HOU42 t	o HOU37. N	IO PLAY.			1 1 1
	ve starts at 03 2 #3 C Tune p				20 va	rds to the		±1 D Kaufm	an), 1ST DOWN.			P11
			50 yards t	o the HC)U15 #	13 S.Willia	ams return	7 yards to	the HOU22 (#35	C.Riley), out of b	ounds.	
							<u>, Auburn 1</u> yards, 06.					
HOU0	3 #96 B.Pattor	h kick attem	npt good.					10				
3-G HOU1	under review						o me HOU		JOWIN, CIOCK 03:	52. The previous	play is	
3-G HOU0	7 PENALTY A	UB False S	tart 5 yard	ds from H	HOU07	7 to HOU1	2. NO PLA	Y.				
2-G HOU0	9 #4 T.Bigsby 8 #47 J.Shenk	er rush for	1 yard ga	ain to the	HOUC)7 (#5 H.H	lypolite).					
	incomplete to			to the Li		(#5 🏼 🗤~	olito)				-	
217 11002	under review	v. The ruling	g on the f							NED PLAY: #1 T.		1 10
2-17 HOU2	(05:59) Time 9 #1 T Finley r			.l .lohner	on for S	20 varde ti	o the HOI	109 End Of	Play 1ST DOWN	N. The previous p	lav is	P13
	2 #1 T.Finley s	sacked for I	loss of 7 y									
4-1 HOU2	(07:10) Time 4 #6 J.Johnson			ain to the	HOU2	22 (#6 D.V	Villiams), 1	ST DOWN.				R12
	K.Jones at H											
3-1 HOU2	4 #1 T.Finley r	rush for 0 y	ards to th	e HOU24	4 fumb	pled by #1	T.Finley a	it forced by	#2 D.Anderson r	ecovered by AUE	3 #58	
2-3 HOU3	3 #1 T.Finleyp 6 #1 T.Finleyp	bass compl bass compl	ete to #4	T.Biasby	for 2	yards to tr vards to th	ne HOU26	(#32 G.OW (#96 N.Cea	ens), out of bour aser).	ius.		
2-6 AUB26	3 #1 T.Finley p	bass compl	ete to #47	7 J.Shenl	ker for	41 yards	to the HO	U33 (#2 D.A	Anderson), 1ST E	DOWN.		P11
1-10 AUB22	2 #4 T.Bigsby	rush for 4 y										
Auburn driv	e starts at 10:	12			5	uays, 22 j	yards, 01:	00				
	5 #22 L.Wilkin											
3-7 HOU4	5 #3 C.Tune p	ass incomp	plete to #1	N.Dell.			-					
	2 #22 A.McCa 5 #3 C.Tune p								oaen).			
2-8 HOU2	5 #3 C.Tune p	ass comple	ete to #1 l	N.Dell for	r 17 ya	rds to the	HOU42 (#	#19 B.Knigh	ten), 1ST DOWN	l.		P10
	ve starts at 12 3 #3 C.Tune ru		ards gain	to the HC	OU25 ((#32 W.St	einer: #25	C.Wooden).			
Houston dri	#93 E.McGu	ire kickoff 5	53 yards t	o the HC)U12 #	1 N.Dell r	eturn 11 y	ards to the	HOU23 (#22 T.E	lston).		
L					7	olays, 57 j	, yards, 02:4	48				I
4-9 HOU1	8 #96 B.Pattor	n field goal	attempt fr	rom 35 y	ards G Ho	iOOD, clo ouston 10	<u>ck 12:12.</u>), Auburn	6.				
	HOU23 to H	OU18. NO	PLAY.	-					(,	, _ , _ , j ,		
	3 #1 T.Finley p 3 #96 B.Pattor					IO GOOD.	clock 00:	00 PENALT	Y HOU Offside (#	#39 S.Lewis) 5 ya	ards from	
2-14 HOU2	3 #1 T.Finley p	bass incom	plete to #	5 K.Hude	son.							
1-10 HOU1	9 #4 T.Bigsby	rush for 4 y	ards loss	to the H	IOU23	(#24 M.R	obinson; #	96 N.Ceas	ər).			1110
	#4 T.Bigsby #4 T.Bigsby								n), 1ST DOWN.			R9 R10
1-10 AUB25	5 #1 T.Finley p	bass compl							logan; #32 G.Ow	ens).		
Auburn driv	#41 B.Baxa e starts at 15:		ards to th	e AUB00), Touo	chback.						
							uarter					





0-10

THIRD QUARTER								H	OU				AUE	3	
Score									0				10		
FIRST DOWNS									2				6		
RUSHES-YARDS (NE	T)							3	-9				11-6	7	
PASSING YDS (NET)								3	37				95		
Passes Cmp-Att-Int								3-	6-1				8-11-	0	
TOTAL OFFENSE PL	AYS-YAR	DS						9.	-46				22-16	62	
Fumble Returns-Yards								C	-0				0-0		
Punt Returns-Yards								0	-0				0-0		
Kickoff Returns-Yards								2-	18				0-0		
Interception Returns-Y	ards							0	-0				1-1		
Punts (Number-Avg)								1-3	33.0				1-10.	0	
Fumbles-Lost								0	-0				1-0		
Penalties-Yards								2-	10				2-20)	
Possession Time								03	:27				11:3	3	
Third-Down Conversion	าร							0 0	of 1				1 of	4	
Fourth-Down Conversion	ons							0 0	of 0				1 of	1	
Red-Zone Scores-Cha	nces							C	-0				2-2		
	F	IOUS	TON							AUB	URN				
Rushing	No.	Gain	Loss	Net	TD I	_g A	vg	Rushing	No.	Gain	Loss	Net	TD	Lg	Avg
Alton McCaskill	2	7	0	7	0	4 3	3.5	Tank Bigsby	6	61	4	57	0	32	9.5
Clayton Tune	1	2	0	2	0	2 2	2.0	Malcolm Johnson Jr.	1	14	0	14	0	14	14.0
								Ja'Varrius Johnson	1	2	0	2	0	2	2.0
								John Samuel Shenker	1	1	0	1	0	1	1.0
Passing	C-A-I	١	/ds T	DL	ong	Sac	:k	Passing	C-A-	ł	Yds	TD	Lon	g	Sack
Clayton Tune	3-6-1		37 ()	20	0		TJ Finley	8-11-	0	95	1	41		1
Receiving	TAR	No.	Yards	YAC	; TD	Lo	ng	Receiving	TAR	No.	Yards	Y/	AC	TD	Long
Nathaniel Dell	4	2	37	13	0	2	0	John Samuel Shenker	3	3	45	2	5	0	41
Christian Trahan	1	1	0	3	0	C)	Tank Bigsby	2	2	9	1	7	0	7
Jeremy Singleton	1	0	0	0	0	C)	Ja'Varrius Johnson	2	1	20	(C	0	20
								Kobe Hudson	3	1	12	(C	1	12
Punting	No.	Yds	Avg	Long	In	20 -	ГВ	Punting	No.	Yds	Avg	Lo	ng	In20	тв
Laine Wilkins	1	33	33.0	33	C)	0	Oscar Chapman	1	10	10.0	1(C	0	0
Punt Returns	No.		Yards	TC)	Long		Punt Returns	No.		Yards		TD	L	ong
Kick Returns	No.		Yards	TC)	Long		Kick Returns	No.		Yards		TD	L	ong
Nathaniel Dell	1		11	0		11									
Sedrick Williams	1		7	0		7									
Tackles	UA-A	1	Total	Sa	icks	TF	L	Tackles	UA-	Α	Total		Sacks		TFL
Deontay Anderson	2-2		4	C).0	0.	0	Chandler Wooten	2-1		3		0.0		0.0
Hasaan Hypolite	3-1		4	C	0.0	0.0	0	Colby Wooden	0-2		2		0.0		0.0
Donavan Mutin	3-0		3	C	0.0	1.0		Bydarrius Knighten	1-0		1		0.0		0.0
Damarion Williams	2-0		2	C	0.0	0.0	0	Cam Riley	1-0		1		0.0		0.0

3rd 03:52 AUB - #5 K.Hudson 12 yd pass from #1 T.Finley (#96 B.Patton kick), 11-78, 06:20





R19

		4th Quarter												
2-6		#3 C.Tune pass incomplete to #1 N.Dell broken up by #18 N.Pritchett.												
		#3 C.Tune pass complete to #1 N.Dell for 25 yards to the AUB36 (#18 N.Pritchett; #19 B.Knighten), 1ST DOWN.	P12											
		#3 C.Tune pass complete to #1 N.Dell for 2 yards to the AUB34 (#14 R.Torrence).												
		#3 C.Tune pass incomplete to #87 J.Herslow broken up by #14 R.Torrence.												
		#3 C.Tune pass incomplete to #13 J.Singleton QB hurried by #37 R.Height.												
4-8	AUB34	#3 C.Tune rush for 6 yards gain to the AUB28 (#31 C.Wooten).												
7 plays, 37 yards, 01:46 Auburn drive starts at 13:17														
		#27 J.Hunter rush for 5 yards gain to the AUB33 (#3 D.Mutin; #2 D.Anderson).												
		#27 J.Hunter rush for 8 yards gain to the AUB41 (#2 D.Anderson; #96 N.Ceaser), 1ST DOWN.	R15											
		#27 J.Hunter rush for 5 yards gain to the AUB46 (#3 D.Mutin), out of bounds.												
2-5		#1 T.Finley pass complete to $#47$ J.Shenker for 4 yards to the AUB50 (#6 D.Williams).												
3-1		#27 J.Hunter rush for 1 yard loss to the AUB49 (#32 G.Owens; #0 D.Parish).												
4-2	AUB49	#91 O.Chapman punt 45 yards to the HOU06 fair catch by #6 D.Williams at HOU06.												
Hous	ton driv	5 plays, 21 yards, 03:30 e starts at 09:47												
		#3 C.Tune pass incomplete to #87 J.Herslow QB hurried by #22 T.Elston.												
		#22 A.McCaskill rush for 2 yards gain to the HOU08 (#32 W.Steiner; #31 C.Wooten).												
		PENALTY HOU UNR: Unnecessary Roughness (#65 K.Russey) 4 yards from HOU08 to HOU04. NO PLAY.												
		#3 C.Tune pass complete to #1 N.Dell for 23 yards to the HOU27 (#32 W.Steiner), 1ST DOWN.	P13											
		#3 C.Tune pass complete to #87 J.Herslow for 21 yards to the HOU48 (#31 C.Wooten), 1ST DOWN.	P14											
1-10	HOU48	#17 S.Green pass intercepted by #31 C.Wooten at HOU49 #31 C.Wooten return 0 yards to the HOU49 (#73 C.Johnson).												
		The previous play is under review. The ruling on the field is confirmed. 5 plays, 42 yards, 02:00												
Aubu	ırn drive	starts at 07:47												
		#1 T.Finley pass incomplete to #3 T.Dawson.												
		#4 T.Bigsby rush for 1 yard gain to the HOU48 (#3 D.Mutin; #2 D.Anderson).												
		#1 T.Finley pass incomplete to #16 M.Johnson Jr												
4-9	HOU48	#91 O.Chapman punt 48 yards to the HOU00, Touchback.												
Have	بالبلم مرما	3 plays, 1 yards, 01:00												
		e starts at 06:47 #3 C.Tune pass complete to #87 J.Herslow for 7 yards to the HOU27 (#31 C.Wooten).												
		#3 C.Tune pass complete to #13 J.Singleton for 1 yard to the HOU28 (#25 C.Wooden).												
		#3 C.Tune pass complete to #1 N.Dell for 6 yards to the HOU34 (#18 N.Pritchett), out of bounds, 1ST DOWN.	P15											
		#3 C.Tune rush for 2 yards gain to the HOU36 (#36 J.Simpson) PENALTY AUB Targeting (#36 J.Simpson) 15 yards from	X16											
		HOU36 to AUB49, 1ST DOWN. The previous play is under review. The ruling on the field is confirmed.												
		#22 A.McCaskill rush for 3 yards gain to the AUB46 (#31 C.Wooten; #32 W.Steiner).	_											
		#3 C.Tune pass complete to #85 C.Trahan for 20 yards to the AUB26 (#1 D.Kaufman), 1ST DOWN.	P17											
		#3 C.Tune pass incomplete to #4 T.Henry QB hurried by #32 W.Steiner.												
2-10		#3 C.Tune pass complete to #87 J.Herslow for 26 yards to the AUB00 TOUCHDOWN, clock 03:27, 1ST DOWN. #47 D.Witherspoon kick attempt good.	P18											
	AUD03	Houston 17, Auburn 13.												
		8 plays, 80 yards, 03:20												
		#41 B.Baxa kickoff 65 yards to the AUB00, Touchback.												
		starts at 03:27												
		#4 T.Bigsby rush for 8 yards gain to the AUB33 (#32 G.Owens).												
		#1 T.Finley pass incomplete to #4 T.Bigsby.												

- AUB33 #1 T.Finley pass incomplete to #5 K.Hudson. 3-2
- AUB33 #1 T.Finley pass incomplete to #5 K.Hudson broken up by #6 D.Williams. 4-2 4 plays, 8 yards, 00:45

Houston drive starts at 02:42

1-10 AUB33 #22 A.McCaskill rush for 9 yards gain to the AUB24 (#31 C.Wooten).

- (02:35) Timeout by AUB.
- AUB24 #4 T.Henry rush for 0 yards to the AUB24 (#32 W.Steiner). 2-1 (02:29) Timeout by AUB.
- AUB24 #22 A.McCaskill rush for 3 yards gain to the AUB21 (#50 M.Harris), 1ST DOWN. 3-1
- 1-10 AUB21 Kneel down by Houston at AUB22 for loss of 1 yard.
- 2-11 AUB22 Kneel down by Houston at AUB25 for loss of 3 yards.
- 3-14 AUB25 Kneel down by Houston at AUB25 for loss of 0 yards.

6 plays, 8 yards, 02:42

		Time		1st D	owns	Conversions					
Summary	Score	Poss	R	Р	Х	Т	3rd	4td	Rushing	Passing	Penalties
Houston	7	09:45	1	6	1	8	4-6	0-1	10-21	9-15-1-131	1-4
Auburn	0	05:15	1	0	0	1	0-3	0-1	6-26	1-6-0-4	1-15





FOURTH QUARTER								Н	OU				AUB				
Score									7				0				
FIRST DOWNS									8								
RUSHES-YARDS (NE	T)							10-21					6-26				
PASSING YDS (NET)								1	131								
Passes Cmp-Att-Int								9-	15-1				1-6-0)			
TOTAL OFFENSE PL	AYS-YA	RDS						25	-152				12-30)			
Fumble Returns-Yards								()-0				0-0				
Punt Returns-Yards								(0-0					0-0			
Kickoff Returns-Yards								()-0				0-0				
Interception Returns-Y	ards							()-0				1-0				
Punts (Number-Avg)								0-	0.0				2-46.	5			
Fumbles-Lost								()-0				0-0				
Penalties-Yards	1	-4				1-15											
Possession Time								09	9:45				05:15	5			
Third-Down Conversion	าร							4	of 6				0 of 3				
Fourth-Down Conversion	ons							0	of 1				0 of ⁻	1			
Red-Zone Scores-Cha	nces							()-0				0-0				
		HOUS	STON							AUBL	JRN						
Rushing	No.	Gain	Loss	Net	TD	Lg	Avg	Rushing	No.	Gain	Loss	Net	TD	Lg	Avg		
Alton McCaskill	4	17	0	17	0	9	4.2	Jarquez Hunter	4	18	1	17	0	8	4.2		
Clayton Tune	2	8	0	8	0	6	4.0	Tank Bigsby	2	9	0	9	0	8	4.5		
Ta'Zhawn Henry	1	0	0	0	0	0	0.0										
TEAM	3	0	4	-4	0	0	-1.3										
Passing	C-A	·I	Yds	TD	Long	3	Sack	Passing	C-A-I	Y	′ds [′]	TD	Long	J	Sack		
Clayton Tune	9-14	-0	131	1	26		0	TJ Finley	1-6-0		4	0	4		0		
Seth Green	0-1-	1	0	0	0		0										
Receiving	TAR	No.	Yard	s YA	AC .	TD	Long	Receiving	TAR	No.	Yards	5 Y /	AC	TD	Long		
Nathaniel Dell	5	4	56	2	6	0	25	John Samuel Shenker	1	1	4	7	7	0	4		
Jake Herslow	5	3	54	1	0	1	26	Tar'Varish Dawson	1	0	0	()	0	0		
Christian Trahan	1	1	20	1	5	0	20	Malcolm Johnson Jr.	1	0	0	()	0	0		
Jeremy Singleton	2	1	1	2	2	0	1	Tank Bigsby	1	0	0	()	0	0		
Punting	No.	Yds	Avg	Lor	ng	In20	тв	Punting	No.	Yds	Avg	Loi	ng	In20	тв		
								Oscar Chapman	2	93	46.5	48	3	1	1		
Punt Returns	No.		Yards		TD	L	ong	Punt Returns	No.		Yards		TD	L	.ong		
Kick Returns	No.		Yards 1		TD	L	ong	Kick Returns	No.		Yards		TD	Long			
Tackles	UA-A		Total Sa		Sacks		TFL	Tackles	UA-A		A Total		Sacks		s TFL		
Deontay Anderson	0-3		3 0.0		0.0	0.0		Chandler Wooten	4-2		6		0.0		0.0		
Donavan Mutin	1-2		3	3 0.0		0.0		Wesley Steiner	2-2	4			0.0		0.0		
Gervarrius Owens	1-1		2	2 0.0			0.5	Nehemiah Pritchett	1-1		2		0.0		0.0		
Cam'Ron Johnson	1-0		1	1 0.0			0.0	Bydarrius Knighten	0-1		1		0.0		0.0		
Qtr Time Scoring F															V-H		

